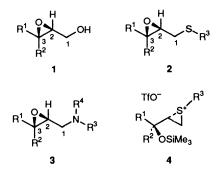
vi

Lewis Acid Induced Rearrangement of 2,3-Epoxy Amines; Characterisation of Aziridinium Ion Intermediates and Regiospecific Ring Opening with Nitrogen Nucleophiles

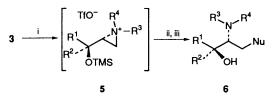
Quanying Liu, Michael J. Simms, Neville Boden and Christopher M. Rayner* School of Chemistry, and Centre for Self Organising Molecular Systems, University of Leeds, Leeds LS2 9JT, UK

The Lewis acid induced isomerisation of 2,3-epoxy amines into the corresponding 2-trimethylsiloxymethylaziridinium ions is described; such intermediates have been characterised by ¹H NMR spectroscopy, and react with nitrogen nucleophiles regiospecifically to form 1-substituted 2,3diamino alcohols in good to excellent yields and with full stereochemical control.

The ability of the Sharpless asymmetric epoxidation¹ to produce a wide variety of optically active 2,3-epoxy alcohols **1** has led to their exploitation as valuable synthetic intermediates.² We have recently shown that 2,3-epoxy sulfides **2**, which may be readily prepared from epoxy alcohols, are a new, readily available, optically active building block for use in synthesis.^{3,4} We now describe some preliminary results of our studies using the corresponding 2,3-epoxy amines **3** which provide access to 3-hydroxy-1,2-diamines, which have potential as chiral ligands in asymmetric synthesis,⁵ as novel biologically active compounds⁶ and as new systems capable of self-organisation *via* hydrogen bonding.⁷



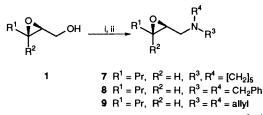
We have recently reported the Lewis acid catalysed isomerisation of 2,3-epoxy sulfides 2 into the corresponding 2-trimethylsiloxymethylthiiranium trifluoromethanesulfonates 4, which were regiospecifically trapped at the least hindered position (C-1) with a variety of nucleophiles.³ We now report the analogous reaction of 2,3-epoxy amines 3 to give the corresponding 2-trimethylsiloxymethylaziridinium trifluoromethanesulfonates 5 which, when treated with nucleophiles, give 1-substituted 2,3-diamino alcohols 6 in an enantiomerically and diastereomerically pure form (Scheme 1).



Scheme 1 Reagents and conditions: i, TMSOTf, -78 °C, CHCl₂; ii, nucleophile, -78 °C-room temp.; iii, deprotection

Aziridines are readily accessible synthetic intermediates⁸ but are underused in synthesis, particularly when compared with epoxides. This is probably due to their relatively low reactivity, often requiring a strong electron withdrawing group on the nitrogen atom to promote ring opening with nucleophiles.⁹ Examples where aziridinium salts have been used in synthesis are also relatively rare,¹⁰ however their enhanced reactivity, particularly when compared to aziridines, make them potentially extremely useful electrophiles, particularly for reaction with relatively weak nucleophiles.

For our initial studies we chose the simple *trans*-2,3-epoxy amines 7, 8 and 9^3 as representative substrates. These are readily prepared in two steps from 2,3-epoxy alcohols in good overall yield by potassium iodide catalysed displacement of toluene-*p*-sulfonate by the required amine (Scheme 2).[†] Note



Scheme 2 Reagents and conditions: i, TsCl, pyridine; ii, R^3R^4NH (2 equiv.), KI, DMF, room temp., 73-83%

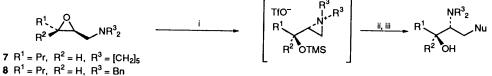
that tertiary amines are required for aziridinium salt formation, and that the diallyl- and dibenzyl-amines are of particular importance as they will allow ready deprotection 11 ,[‡] to the corresponding primary amines, which are in many cases our desired target molecule.

With our substrates in hand, we began to investigate aziridinium salt formation. The 2,3-epoxy amine 8, derived from dibenzylamine, was treated with trimethylsilyl trifluoromethanesulfonate (TMSOTf) in CDCl₃ at -40 °C and the reaction mixture allowed to warm to room temperature (Scheme 3). The ¹H NMR spectrum of the resulting solution clearly showed clean formation of the aziridinium salt 12, which was stable for a number of days at room temperature.¹² In many previous examples where aziridinium salts have been used, they have been present only in small equilibrium concentrations.¹⁰ It is clear that in this case we have essentially irreversible aziridinium salt formation of piperazinium dimers,

[†] All new compounds were characterised by ¹H and ¹³C NMR, IR and mass spectra, and gave satisfactory elemental analyses and/or accurate mass spectra.

 $[\]ddagger^{1}$ H NMR of **10**, $\delta_{H}(300 \text{ MHz}, \text{CDCl}_{3}, J/\text{Hz})$ 0.11 (9 H, s, SiMe₃), 0.92 (3 H, t, J9, CH₃), 1.23–1.44 (2 H, m, CH₂CH₂), 1.69–1.80 (2 H, m, CH₂CH₂), 3.23 (1 H, dd, J 8.4, 2.7, one of aziridinium CH₂), 3.32 (1 H, dd, J 2.7, 7.4, one of aziridinium CH₂), 3.64 (1 H, t, J 8.0, aziridinium CH), 4.27 (1 H, d, J 13.2, benzylic CH₂), 4.43 (1 H, d, J 14.1, benzylic CH₂), 4.60 (2 H, d, J 13.5, benzylic CH₂), 4.70 (1 H, dt, J 2.8, 3.5, CHO) and 7.30–7.53 (10 H, m, ArH).

Table 1 Results of nucleophilic trapping of aziridinium salts

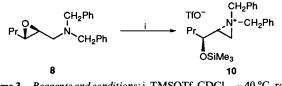


9 $R^1 = Pr$, $R^2 = H$, $R^3 = allyl$

Reagents and conditions: i, TMSOTf (1.2 equiv.), CH₂Cl₂, -78 °C, 10 min; ii, nucleophile, -78 °C-room temp., 3-5 days

Entry	Substrate ^a	Nucleophile	Product	Yield (%)
1	8			93
2	9	NOTMS	$R^2 OH $	83
3	8	OTMS		90
4	9			86 ^{<i>b</i>}
5	7		11	79
6	8			60
7	9		$R^{1} \xrightarrow{NR^{3}_{2}} N \xrightarrow{X = CH} X = O$ $R^{2} OH X = O$	l ₂ l ₂ 67
8	8	└ _x ┘	$\begin{array}{c} X \\ R^2 \\ OH \end{array} \qquad \begin{array}{c} X = O \\ X = O \end{array}$	92
9	9			90
10	8			67
11	9			88
12	8	BuNH ₂	R^{1} $N^{R^{3}}_{2}$ H $R^{4} = Bu$	44
13	8	Pr ^I NH₂	$R^2 OH$ $R^4 R^4 = Pr$	47

^{*a*} All compounds used as racemates unless otherwise stated. ^{*b*} Homochiral (>96% e.e.) (2S,3S)-epoxy amine used, 9 $[\alpha]_D^{18}$ -28.6 (*c* 1.02, EtOH); 11 R¹ = Pr, R² = H, R³ = allyl, $[\alpha]_D^{18}$ +46.5 (*c* 0.99, EtOH).



Scheme 3 Reagents and conditions: i, TMSOTf, CDCl₃, -40 °C-room temp.

which are often side products when aziridinium salts are generated from β -halogenoamines.¹³ This dimerisation has been shown to be the dominant reaction even in the presence of nucleophiles including amines and amino acids, however we have not observed such dimerisation in any of our reactions (*vide infra*).

The isomerisation $8 \rightarrow 10$ is related to the known Payne rearrangement of 2,3-epoxy alcohols¹³ which is particularly useful if selective nucleophilic trapping of the more reactive intermediate (in this case 10) can be achieved.¹⁴ A recent paper has described a related isomerisation of a primary 2,3-epoxy amine to the corresponding aziridin-2-ylmethanol using trimethylaluminium as catalyst.¹⁵ Similarly, 2,3-epoxy sulfonamides are reported to rearrange to the *N*-tosylaziridin-2-ylmethanols under basic conditions.¹⁶

The real advantage of our procedure is if the aziridinium intermediates can be efficiently trapped with nucleophiles, particularly poor nucleophiles which have proved problematic previously. The results of our preliminary investigations are shown in Table 1.

Treatment of the 2,3-epoxy amine with TMSOTf at -78 °C in dichloromethane, followed by addition of an appropriate nucleophile, warming to room temperature, and stirring for up to 5 days gives good to excellent yields of our desired products. In general, the initially formed trimethylsilyl ethers were deprotected without isolation, and quoted yields are for the three step process of aziridinium salt formation, nucleophilic trapping and deprotection. Of particular importance is the high regioselectivity of the reaction, which results in introduction of the nucleophile exclusively at the less hindered terminal carbon (C-1). The reaction is successful for all the 2,3-epoxy amine substrates so far investigated, and is also stereospecific. Optical activity is retained in the products as would be expected from the intermediacy of the aziridinium salt (entry 5).

In summary, this powerful new methodology provides access

to a range of 1-substituted 2,3-diamino alcohols with full control of absolute and relative stereochemistry. We are currently applying this new methodology to the synthesis of new chiral ligands for asymmetric catalysis, novel biologically active compounds, and new systems capable of self-organisation via hydrogen bonding. The results of these studies will be reported in due course.

Experimental

Typical Procedure (Table 1, entry 7).-Trimethylsilyl trifluoromethanesulfonate (0.29 g, 0.25 cm³, 1.3 mmol) was added to a solution of trans-diallyl(2,3-epoxyhexyl)amine (0.21 g, 1.1 mmol) in dichloromethane (6 cm³) at -78 °C under nitrogen. After 10 min, piperidine (0.18 g, 0.21 cm³, 2.15 mmol) was added to the solution which was then allowed to warm to room temperature and stirred for 120 h. Methanol (10 cm³) and potassium carbonate (1 g) were added to it and the mixture stirred for a further 12 h. The solvent was then removed under reduced pressure and the residue purified by column chromatography on flash silica [50% ethyl acetate, 50% light petroleum (b.p. range 40-60 °C)] to give the product (0.20 g, 0.71 mmol, 67% yield) as a pale yellow oil.

Acknowledgements

We thank the CVCP for an Overseas Research Studentship (Q. L.), the University of Leeds for a Tetley Lupton Scholarship (Q. L.) and ICI Strategic Research Fund, Pfizer Central Research and the University of Leeds for additional financial support.

References

- K. B. Sharpless, C. M. Exon and R. Regenye, Org. Synth., 1984, 63, 66; T. Katsuki and K. B. Sharpless, J. Am. Chem. Soc., 1980, 102, 5974; J. G. Hill, M. G. Finn and K. B. Sharpless, Asymmetric Synthesis, ed. J. D. Morrison, Academic Press, New York, 1985, vol. 5.
- 2 A. Pfenninger, Synthesis, 1986, 89; B. E. Rossiter, Asymmetric Synthesis, ed. J. D. Morrison, Academic Press, New York, 1985, vol. 5. See also P. C. B. Page, C. M. Rayner and I. O. Sutherland, J. Chem. Soc., Perkin Trans. 1, 1990, 2403; P. C. B. Page, C. M. Rayner and I. O. Sutherland, J. Chem. Soc., Perkin Trans. 1, 1990, 1615.
- 3 D. M. Gill, N. A. Pegg and C. M. Rayner, J. Chem. Soc., Perkin Trans. 1, 1993, 1371.
- 4 C. M. Rayner and A. D. Westwell, Tetrahedron Lett., 1992, 33, 2409; C. M. Rayner, M. S. Sin and A. D. Westwell, Tetrahedron Lett., 1992, 33, 7237.
- 5 S. Shambayati and S. L. Schreiber, Comprehensive Organic Synthesis, Pergamon Press, 1991, ch. 1.10, pp. 317-320.

- 6 T. D. Ocain and D. H. Rich, J. Med. Chem., 1988, 31, 2193; C. Palomo, A. Arrieta, F. P. Cossio, J. M. Aizpurua, A. Mielgo and N. Aurrekoetxea, Tetrahedron Lett., 1990, 31, 6429; E. M. Gordon, J. D. Godfrey, N. G. Delaney, M. M. Asaad, D. Von Langen and D. W. Cushman, J. Med. Chem., 1988, 31, 2199; D. J. Kempf, D. W. Norbeck, L. Codacovi, X. Chun Wang, W. E. Kohlbrenner, N. E. Wideburg, D. A. Paul, M. F. Knigge, S. Vasavanonda, A. Craig-Kennard, A. Saldivar, W. Rosenbrook, Jr., J. J. Clement, J. J. Plattner and J. Erikson, J. Med. Chem., 1990, 33, 2687; M. Khan, H. Nakanishi, R. A. Chrusciel, D. Fitzpatrick and M. E. Johnson, J. Med. Chem., 1991, 34, 3395; Y. Koabyashi, K. Nakatani, Y. Ito and S. Terashima, Chem. Lett., 1990, 1709; K. Iizuka, T. Kamijo, H. Harada, K. Akahane, T. Kubota, H. Umeyama, T. Ishida and Y. Kiso, J. Med. Chem., 1990, 33, 2707; S. Thaisrivongs, D. T. Pals, D. W. DuCharme, S. R. Turner, G. L. DeGraaf, J. A. Lawson, S. J. Cuch and M. V. Williams, J. Med. Chem., 1991, 34, 633.
- 7 E. E. Fenlon, T. J. Murray, M. H. Baloga and S. C. Zimmerman, J. Org. Chem., 1993, 58, 6625 and references cited therein. 8 M. Poch, X. Verdaguer, A. Moyano, M. A. Pericas and A. Riera,
- Tetrahedron Lett., 1991, 32, 6935 and references cited therein.
- 9 H. Stamm, P. Assithianakis, B. Buchholz and R. Weiss, Tetrahedron Lett., 1982, 23, 5021; J. Martens and M. Scheunemann, Tetrahedron Lett., 1991, 32, 1417. For reviews, see J. E. G. Kemp, in Comprehensive Organic Synthesis, eds. B. M. Trost and I. Fleming, Pergamon, 1991, vol. 7, ch. 3.5, pp. 469-513; J. A. Deyrup, in The Chemistry of Heterocyclic Compounds, ed. A. Hassner, Wiley, New York, 1983, 42, part 1, p. 1; A. Padwa and A. D. Woodhouse, Aziridines, Azirines, and Fused Ring Derivatives, in Comprehensive Heterocyclic Chemistry, eds. A. R. Katritzky and C. W. Rees, Pergamon Press, Oxford, 1984, vol. 7.
- 10 (a) A. Steiger, H.-J. Pyun and R. M. Coates, J. Org. Chem., 1992, 57, 3444; (b) D. A. Evans and C. H. Mitch, Tetrahedron Lett., 1982, 23, 285; (c) N. J. Leonard, K. Jann, J. V. Paukstelis and C. K. Steinhardt, J. Org. Chem., 1963, 28, 1499; (d) E. Pfeil and U. Harder, Angew. Chem., Int. Ed. Engl., 1967, 6, 178; (e) D. Picq, D. Anker, C. Rousset and A. Laurent, Tetrahedron Lett., 1983, 24, 5619.
- 11 B. Moreau, S. Lavielle and A. Marquet, Tetrahedron Lett., 1977, 2591; P. N. Rylander, Catalytic Hydrogenation over Platinum Metals, Academic Press, New York, 1967, p. 464; see also ref. 10(e).
- 12 B. T. Golding and M. J. Kebell, J. Chem. Soc., Perkin Trans. 2, 1987, 705.
- 13 G. B. Payne, J. Org. Chem., 1962, 27, 3819.
- 14 P. C. B. Page, C. M. Rayner and I. O. Sutherland, J. Chem. Soc., Perkin Trans. 1, 1990, 1375 and references cited therein.
- 15 R. Najime, S. Pilard and M. Vaultier, Tetrahedron Lett., 1992, 33, 5351.
- 16 J. Moulines, P. Charpentier, J.-P. Bats, A. Nuhrich and A.-M. Lamidey, Tetrahedron Lett., 1992, 33, 487.

Paper 4/01490A Received 14th March 1994 Accepted 8th April 1994